DC Contactor

CZWH200A-T DC Contactor

(m)



USES

This product have one normally open and one normally close contact, used in electroplating equipment, telecommunication equipment, engineering machinery, electric forklift trucks, trains, uninterruptible power supplies and other electronic control system.

CZWH	<u>200A</u>	<u>-Т</u>	<u>-S</u>	<u>-C</u>	<u>-M</u>	<u>- 🗆</u>	<u>/24V</u>
1	2	3	4	5	6	7	8

- 1 Product type
- 2 Rated current
- 3 Circuit structure: Single coil, Single circuit
- 4 Auxiliary switch: None Without auxiliary switch; S With auxiliary switch
- 5 Magnetic blowouts
- 6 Mounting bracket type: M Horizontal (default), 1L One vertical, 2L Two vertical
- 7 Other function codes: I: With suppressor diode, R: With pre-charged resistance ,CO: Continuous , IN:
- 8 Coil rated voltage: 6V,12V,24V,36V,48V,60V,72V,84V,120V,150V,220V etc.

USE OF THE ENVIRONMENT			ORDER INSTRUCTION		
Contact lead M8 tightening	>9.0 appropriate		U.N.W.	919g	
Coil lead-out torque (N.m)	ightarrow0.8 appropriate		Package QTY.	40PCS	
Ambient temperature	-25~+70 ℃				
Relative humidity	+20℃ 98%	_			
Vibration freq. atthe fixed	3G, 1~50Hz amplitude 0.5mm				
Concussion	(60 \sim 100) time/minute .				
Altitude	2000m				
Installation direction	Random		Mounting bracket type	M Horizontal (default), 1L One	
International protection	IP40 (According IEC60947)			vertical, 2L Two vertical	

ORDER FORM DESCRIPTION

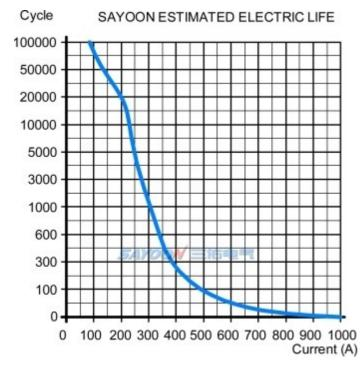
When ordering, please state the following: name, full model, control coil voltage specification, installation frame type, whether with auxiliary contact, order quantity. For example: DC Contactor CZWH200A-T/24V 100pcs, indicating the load rated current 200A, without auxiliary contact, default mounting bracket, coil control voltage 24V purchase 100pcs. Special voltage specification products, such as user needs can be special order.

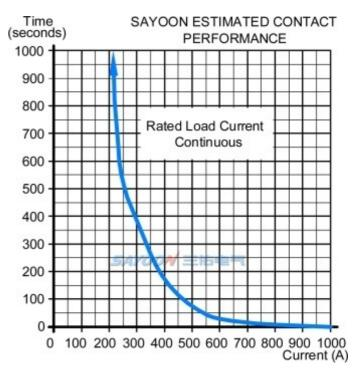
TECHNICAL PARAMETERS

(Version 1.41)

SAYOON Product Type	CZWH200A-T				
Contact form	1 NO 1 NC Convert (SPDT)				
Coil Rated voltage (DC V)	6V,12V,24V,36V,48V,60V,72V,84V,120V,150V,220V etc.				
Contact voltage (DC V)	≤80V				
Rated load current of contact 48V circuit (DC-1)	200A				
Typical voltage drop across contacts per 100A	≯80mV				
The cooling pull-in voltage at (20±5) $^\circ C$ (V)	≯70%				
The cooling drop-out voltage at (20±5) $^\circ\!\mathbb{C}$ (V)	⇒35%,≪5%				
Working voltage range of 40 °C coil	0.8-1.2Us				
Drop-out time (n/o contacts to open)	40ms				
Pull-in time (n/o contacts to close)	12ms				
Maximum bounce time for contact connection	10ms				
Maximum bounce time for contact disconnection	3ms				
Insulation resistance	20ΜΩ				
Electric strength to resist	50Hz/60Hz 1000VAC 1minute				
Typical fault currents which can be ruptured	1000A/5ms at 48V/DC				
Coil power (W)	20-35				
Temperature rise of coil (K)	≤80				
Temperature rise on outgoing terminal (K)	≤65				
Electrical life	20,000 times				
Mechanical life	300,000 times				
Work specification	Continuous or Intermittent(default)				
Contact material	Ag alloy				
Load terminal type	M8 Screw				
Coil terminal type	6.3mm spade terminals				
Auxiliary contact rated load (optional)	2A/48VDC, 5A/24VDC				
Normally closed to normally open	12ms				

LOAD CHARACTERISTIC CURVE





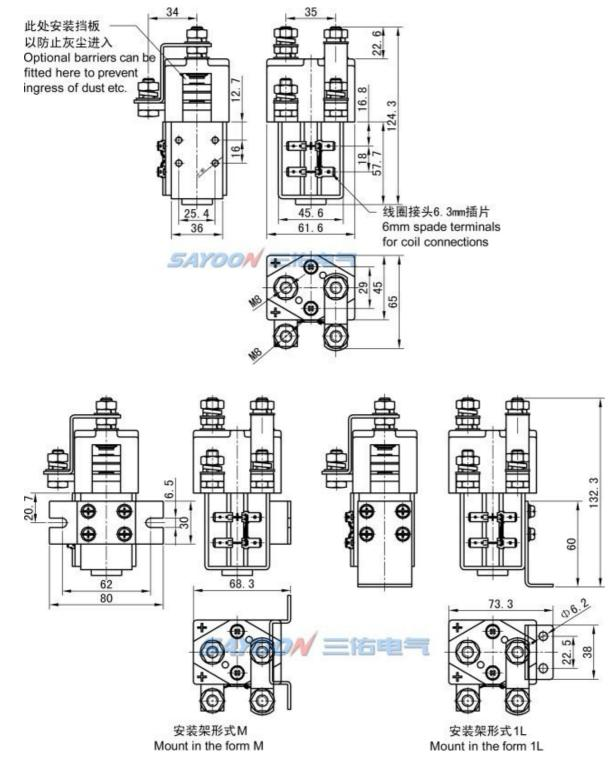
ZHEJIANG SAYOON ELECTRIC CO.,LTD. Tel:++86-577-62620700 62620707 62626292 http://www.sayoon.com E-Mail: sayoon@sayoon.com

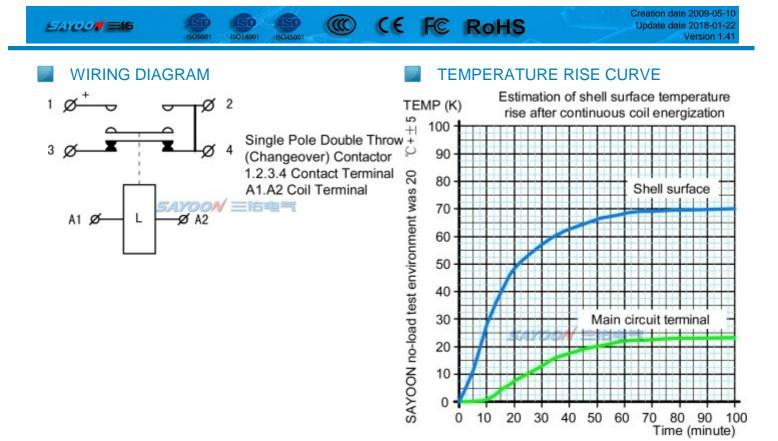
OTHER TECHNICAL PARAMETERS

Normally open to normally closed	5ms	
Testing organization certification	CE,FCC	

Note:As regarding to the different using environments of customers which requires different focus of the functions, and in order to improve the comprehensive properties of our products, sayoon may adjust the coil parameters, temperature rise and so on. The above parameters are for reference only, For details, please refer to the guidelines for selection and use of the SAYOON DC contactor.

INSTALLATION DIAGRAM





FEATURES

Suitable for electric forklift, battery cars, tractors, excavators, brick machine, cleaning vehicles, automotive air-conditioning, communication power supply, uninterruptible power supply, power supply switches such as electroplating electronic control system control circuit, has the advantages of small volume, large load capacity, long service life, easy maintenance and other characteristics, welcomed by users. The products in accordance with the standard of the JB2286-78, JB3974-85, YD / 585-92, YD / T512-92 requirements; the plant and related test unit test, meet the standard requirements, the user use for many years, the maximum to meet user needs, quality and reliable.

3D NUMERICAL AND MODELING INTERACTIVE DISPLAY

CZWH200A-T-L: <u>http://www.sayoon.com/en/v3d/p.html?type=czwh200a-t-l</u> CZWH200A-T-M: <u>http://www.sayoon.com/en/v3d/p.html?type=czwh200a-t-m</u>